

SmartCharge 500-LC

Automatic Battery Charger

DS-400/2

SmartCharge 500-LC Automatic battery chargers provide a cost effective solution to most industrial battery charging requirements.

Utilising the latest high efficiency switch-mode technology and micro-processor control, the SmartCharge 500 is suitable for charging most sealed or flooded batteries and is easily calibrated by the end user to suit the battery type.

The multi-stage intelligent charging characteristic ensures accurate and efficient battery charging and is designed for permanent connection to the batteries maintaining them in a fully charged condition without overcharging.

The SmartCharge 500-LC is fully protected against overload, reverse battery

Input Specification

connection, over voltage and over temperature.

Voltage Range, V _{IN}	100 - 264V AC
Frequency	47 - 63Hz
Input Current	5.5A rms max.
Leakage Current	<2mA / 240VAC

Output Specification

Voltage / Current	24.0V Nominal 20.0A. Other Voltages on Request
Ripple & Noise	±0.5%
Line Regulation	±0.5%
Load Regulation	±1.0%
Efficiency	Up to 92%
Overload Protection	Constant Current Limit
Over Temp. Protection	Output shutdown with automatic recovery
Reversed Battery Protection	Automatic protection. Disabled when in PSU mode.

Alarms and Levels

DC Output Voltages	Float = Factory set to 27.6V. Boost (Bulk/Absorb) = Float Voltage +4%.
AC / Charger Fail	Loss of AC input or DC output voltage control.
Low DC Voltage Alarm	Float Voltage -12% Alarm, -8% Reset.
High DC Voltage Alarm	Float Voltage +7% Alarm, +5% Reset.
Over Voltage Protection	30.5V instantaneous lockout.
Battery Disconnected	Open circuit on DC output (Disabled in PSU mode)

FEATURES

- Cost effective
- Micro-processor control
- Small footprint and compact size
- DIN rail mounting
- Automatic multi-stage charging
- Continuously rated
- Protections:

CE

- Short circuit and overload
- Over voltage
- Over temperature
- Reverse battery
- Universal AC input range
- Low ripple output
- Naturally cooled
- Simple calibration procedure
- Comprehensive alarm monitoring
- Fail alarm contact set

APPLICATIONS

- Standby and prime power generators
- Engine driven pumps and compressors
- Switch gear tripping
- Robust PSU
- Industrial control systems
- Alarm systems
- Navigational aids









Isolation

Withstand Voltage	I/P to O/P, I/P to Earth : 1.5kV AC
Isolation Resistance	I/P to O/P, I/P to Earth, O/P to Earth : 500V DC / 100M Ohms

Environmental Specification

Working Temperature	-10ºC to +50ºC
Working Humidity	20 - 90% RH
Storage Temperature	-20ºC to +85ºC
Storage Humidity	10 - 95% RH
Unpacked Weight	1.7 kgs

Finish

Aluminium / RAL9005 black fine texture.

Fail Alarm Relay Contact Set

 $\label{lem:contact} \mbox{Volt-free form C relay contact set for signalling of a fault alarm}$ condition.

The relay contacts de-energise 60 seconds after a fault occurs. The over voltage protection shutdown alarm de-energises the contacts instantly.

Termination

AC Input and DC Output:

Connections terminate to rising clamp screw terminals and will accept 6.0mm² stranded cable.

Fail Alarm and Manual Boost:

Connections terminate to rising clamp screw terminals and will accept 2.5mm² stranded cable.

Connector 'C1' (Signals):

Pins 7 and 8 should be linked when the charger should also function as a PSU.

NOTE: Reverse battery and battery disconnected alarms are disabled in PSU mode.

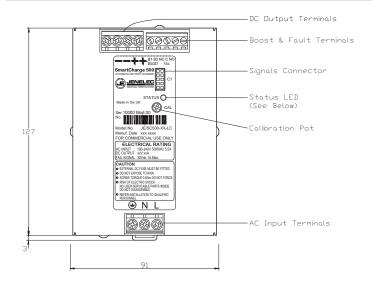
The remaining pins are for expansion modules, communication interfaces, firmware upgrade etc. and should not be used.

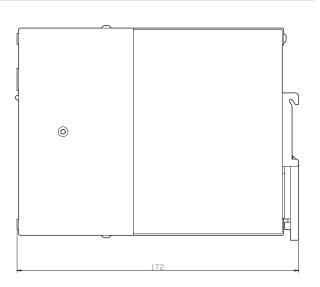
Ordering Information

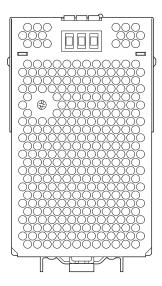
Model No. DC Output

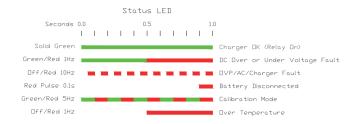
JE/SC500-24-LC 24V 20A

General Arrangement









TO CALIBRATE:

- 1. DISCONNECT THE BATTERY.

 CONNECT A DC VOLTMETER TO THE +/- DUTPUT TERMINALS.

 2. TURN THE 'CAL' POTENTIOMETER FULLY ANTI-CLOCKWISE.

 WHEN THE STATUS LED FLASHES GREEN/RED @ 5Hz. ADJUST THE 'CAL'
 POTENTIOMETER AND SET THE DESIRED FLOAT VOLTAGE LEVEL.

 3. WHEN THE LED RED/GREEN @5Hz. FLASH SEQUENCE ENDS THE UNIT
 IS CALIBRATED.

Top hat DIN rail mount. Optional screw down brackets available on request.