

AC -> DC SWITCHING POWER SUPPLY

LPF1960D SERIES

All the patents are held accountable counterfeiting.

Features



Green Power

- UL508, EN 62368 approved
- Output Voltage/Current/Temperature Digital Display Intelligent Detection of Output Error: Relay and LCD Alarm Flickering
- Standard/Din Rail Mounting Dual Purpose
- Easy mounting (one-step installation)
 Full Range Input with PFC
 Comply with High Efficiency Power 80Plus Criterion
- 92% High Efficiency
- Models with output voltage lower than 130VDC are build-in output stability monitor
- Split ran ... Fan cooling Split rail & Series connection possible
- 2 years warranty

90~264VAC

47~63Hz

120~380VDC

20A/110VAC

40A/220VAC 95% Min.

Output modify range: 5V~60VDC

DIMENSIONS:131(H)*119.2(D)*63.7(W)mm

OUTPUT

Hold-up time

Short protection

Over load protection

WEIGHTS: 950g

1A power ready relay contacts are built in VAT module.

16ms

Re-power on to recover

Short-circuit protection

General specifications

INPUT

Input range

Input frequency Inrush current (25°C)

Power factor

Detail specifications

960 Watts (See note session for more details.)

MODEL	O/P Volt Adj. ± %	Load(Current) ₁			Ripple	Line	Load	Efficiency	O.V.P
		Min.	Rated	Max.	∝ Noise 4	REG.	REG.	5	0.v.P
LPF1960D-24CED	V : +24V ±10%	0A	40A	40A	240mV	±1%	±1%	91% Ref.	31.4 ~ 34.7V
LPF1960D-36CED	V : +36V ±10%	0A	26.6A	26.6A	360mV	±1%	±1%	92% Ref.	47.8 ~ 53.2V
LPF1960D-48CED	V : +48V ±10%	0A	20A	20A	480mV	±1%	±1%	92% Ref.	64.6 ~ 71.4V

Intelligent Monitor Alarm Instructions: •Voltage alarms when output voltage value is not in the range of -10% to +10%. Voltage LCD flickering, open circuit for relay. •Current alarms when output current value is over 100%.

CE Standards

EN 55032, EN 55035, EN 61000-3-2, EN 61000-3-3, (EN 61000-4-2, EN 61000-4-3,

EN 61000-4-2, EN 61000-4-3, EN 61000-4-4, EN 61000-4-5, EN 61000-4-6, EN 61000-4-8,

EN 61000-4-11) Heavy Industry level, criteria A LVD: EN 62368-1

-Current LD flickering, open circuit for relay.

Temperature alarms when output current value is over 100%.
Current LD flickering, open circuit for relay.
Temperature LD flickering, open circuit for relay.
Relay alarm is normally closed contact. (For the two contacts, short circuit when power source is normal; open circuit for relay.



Environments

Operating Temperature Operating Humidity Storage Temperature Vibration

-10 ~ 60°C, Ambient 20~90% RH, No Condensing -20~85°C, Ambient 2G, 10~500Hz, 3 axes

100

80 LOAD(%) 60

40

20

90

120 150 180 210 240

INPUT(VAC)

Derating curve

270

NOTE

- 1. Each output can provide up to maximum load, but total load can not exceed rated output power.
- Line regulation is measured from low line to high line at rated load.
 Load regulation is measured from 20% to 100% of rated load at 220VAC input.
- 4. Ripple & Noise are measured with 20MHz oscilloscope at 220VAC by using a 20cm long 12" twisted pair-wire with a 0.1uF/630V metal capacitor & a 47uF electrolytic capacitor parallel on the test point. 5. Efficiency is measured at rated load and 220VAC input.
- 6. Hold-up time is measured at rated load and 220VAC input.
- 7. Output Voltage Adjustable is measured on 5% of rated load.
- 8. The product uses metal enclosure for cooling. To ensure product lifespan, a clearance of at least 1 cm at the side of the product, 2 cm at top and bottom of the product should be maintained when installing.
- 9. Reign Power reserve the right to change specifications at any time without notice.

WEB : http://www.switching-powers.com E-mail: rp21003f@ms7.hinet.net

Tel: 886-2-22997550 Fax: 886-2-22997596

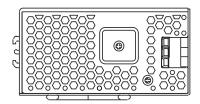


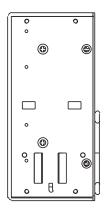
AC -> DC SWITCHING POWER SUPPLY

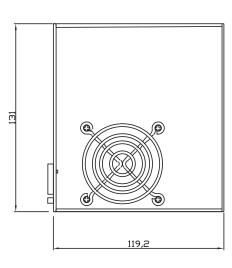
LPF1960D SERIES

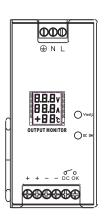
All the patents are held accountable counterfeiting.

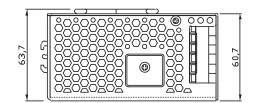
Mechanical Details











Panel Designation

CASE NO. : LPF1960DD UNIT : mm DIMENSION : 131(H)*119.2(D)*63.7(W) MATERIAL : ALUMINUM COLOR : ORIGINAL ALUMINUM

Symbol	Description			
L	Line Terminal Of AC Input (No Polarity At DC Input)			
N	Neutral Terminal Of AC Input (No Polarity At DC Input)			
÷	Grounding (Earth)			
+	DC Positive Output Terminal			
-	DC Negative Output Terminal			
OUTPUT MONITOR	Voltage/Current/Temperature Display			
V adj.	Potentiometer For Output Voltage			
DC ON	Blue LED Indicator			
DC OK	Contact of power functionality relay. Short-circuit is normal; Open circuit is abnormal.			

Tel : 886-2-22997550 Fax : 886-2-22997596

